ALLIGHTSYKES

SYKES CP150i

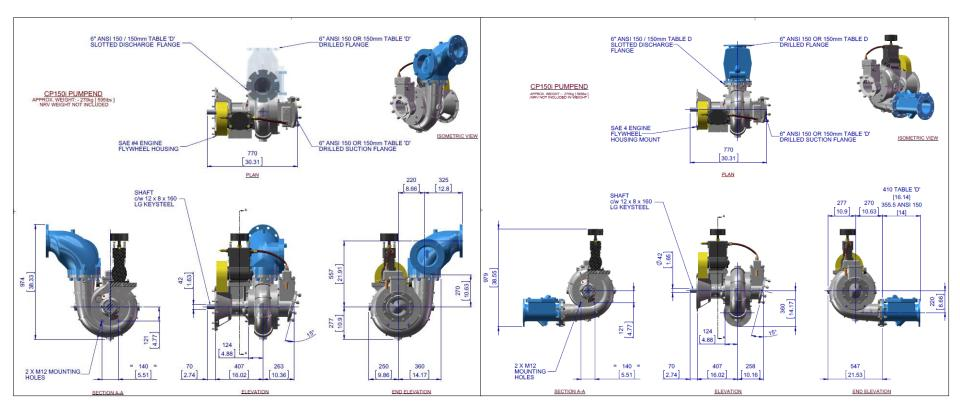
Technical Pack

Rev1 Dec2017





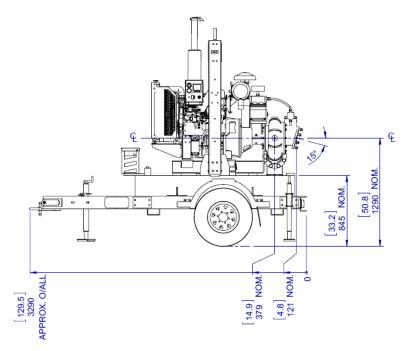
SYKES CP150i - Pumpend



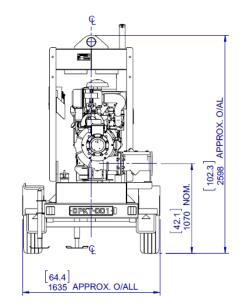
GENERAL ARRANGEMENT DRAWING

SYKES CP150i - Pumpset



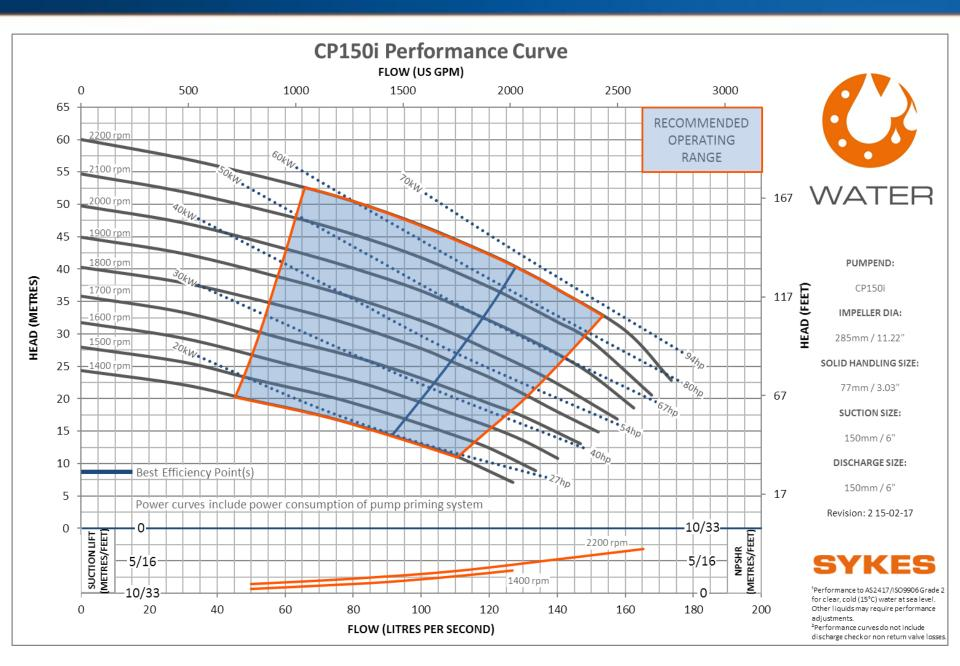


DRY WEIGHT: 1850KG [4079lb] FUEL CAPACITY: 440L [116 US Gallon]



ALLIGHTSYKES

PUMP PERFORMANCE CURVE



ALLIGHTSYKES

TECHNICAL DATA

| Design Details | | | Material Data | | | | | |
|--|--------------|------------------|------------------------------|---|------------|------|----------|----------|
| Single Stage, End Suction type, 2 vane open impeller, single volute, centrifugal pump | | | Standards | | AUSTRALIAN | | AMERICAN | |
| | | | Materials of Construction | Material | Grade | AS | Grade | ASTM |
| Suction Flange | 150 6 | mm Inch | Tee Piece | SG IRON | 400/12 | 1831 | 65-45-12 | A536 |
| Delivery Flange | 150 6 | mm Inch | Front Adaptor Plate | N/A | | | | |
| Solids Handling | 75 | mm | Pump Casing (Volute) | SG IRON | 400/12 | 1831 | 65-45-12 | A536 |
| Size | 3 | Inch | Front Wear Plate | Stainless | 316/H6B | 2074 | CF8M | A351 |
| Maximum Head | 60 197 | m Ft | Impeller | Stainless | 316/H6B | 2074 | CF8M | A351 |
| Maximum | 174 | L/sec | Rear Wear Plate | Stainless | 316/H6B | 2074 | CF8M | A351 |
| Capacity | 2,756 | USPM | Rear Adaptor Plate | N/A | | | | |
| Engine Adaptor | SAE | #4 | Pump Shaft | Stainless | 431 | 2837 | 431 | A276-98b |
| Shaft Diameter | 40 1.58 | mm Inch | Bearing Bracket | SG IRON | 400/12 | 1831 | 65-45-12 | A536 |
| | | | Bearing Covers | SG IRON | 400/12 | 1831 | 65-45-12 | A536 |
| Fuel Rate @ BEP 1,800rpm Duty | 9.40 2.48 | L/hr USGAL/hr | Mechanical Seal | Multi spring balanced mechanical seal assembly with silicon carbide /silicon carbide mechanical seal faces, in self contained oil reservoir | | | | |