ALLIGHTSYKES

SYKES CP220i

Technical Pack

Rev1 Dec2017

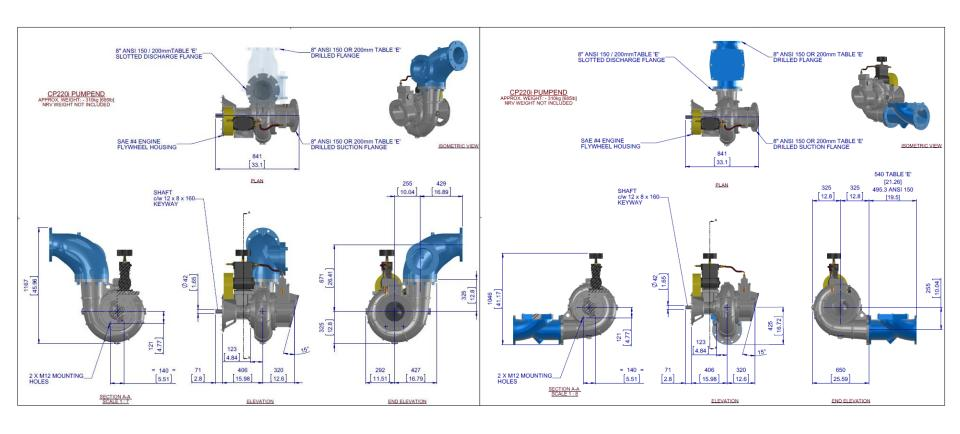






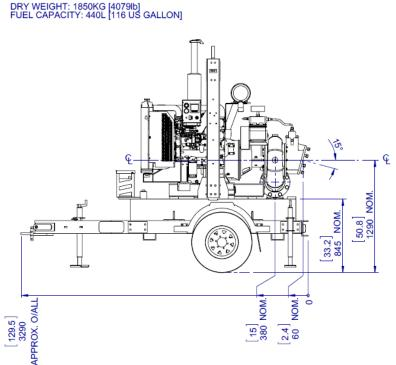


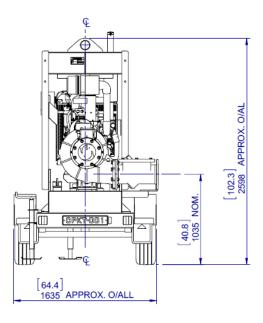
SYKES CP220i - Pumpend



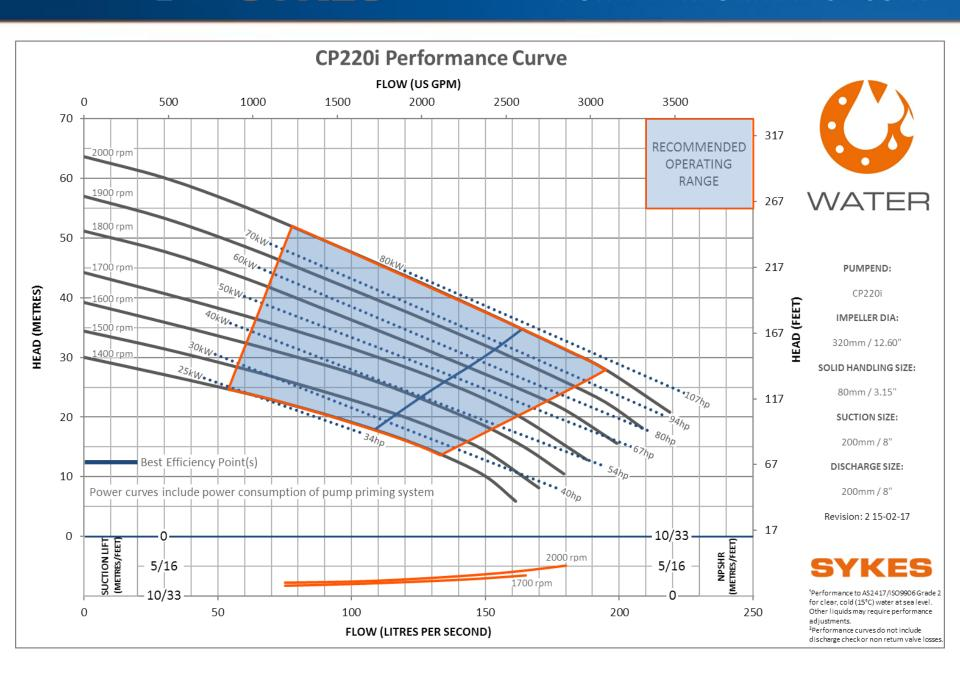
SYKES CP220i - Pumpset







PUMP PERFORMANCE CURVE



ALLIGHTSYKES

Design Details

Single Stage, End Suction type, 2 vane open impeller, single volute, centrifugal pump

Suction Flange	200 8	mm Inch	
Delivery Flange	200 8	mm Inch	
Solids Handling Size	80 3.2	mm Inch	
Maximum Head	64 210	m Ft	
Maximum Capacity	220 3,485	L/sec USPM	
Engine Adaptor	SAE	#4	
Shaft Diameter	40 1.58	mm Inch	
Fuel Rate @ BEP 1,800rpm Duty	13.84 3.66	L/hr USGAL/hr	

Material Data

Standards		AUSTRALIAN		AMERICAN		
Materials of Construction	Material	Grade	AS	Grade	ASTM	
Tee Piece	SG IRON	400/12	1831	65-45-12	A536	
Front Adaptor Plate	N/A					
Pump Casing (Volute)	SG IRON	400/12	1831	65-45-12	A536	
Front Wear Plate	Stainless	316/H6B	2074	CF8M	A351	
Impeller	Stainless	316/H6B	2074	CF8M	A351	
Rear Wear Plate	Stainless	316/H6B	2074	CF8M	A351	
Rear Adaptor Plate	N/A					
Pump Shaft	Stainless	431	2837	431	A276-98b	
Bearing Bracket	SG IRON	400/12	1831	65-45-12	A536	
Bearing Covers	SG IRON	400/12	1831	65-45-12	A536	
Mechanical Seal	Multi spring balanced mechanical seal assembly with silicon carbide /silicon carbide mechanical seal faces, in self contained oil reservoir					